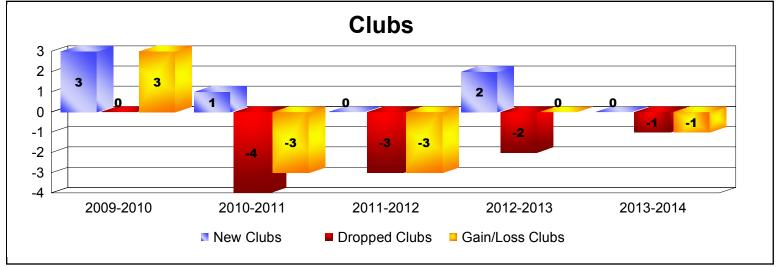
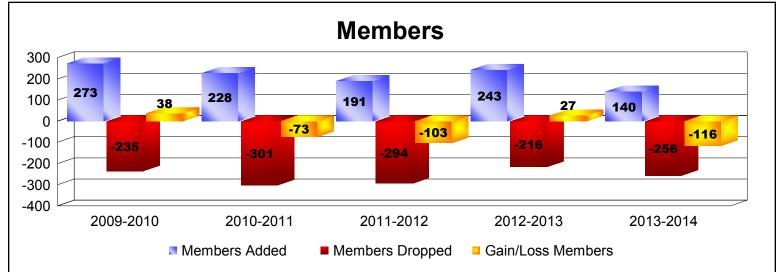
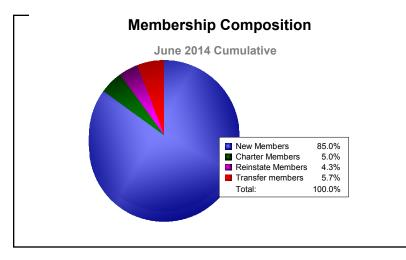
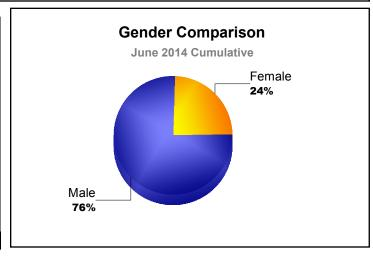
District 2 A1 As of June 2014 Cumulative

Year	New Clubs	Dropped Clubs	Gain/ Loss Clubs	New Members	Charter Members	Reinstate Members	Transfer Members	Total Member Added	Total Members Dropped	Gain/ Loss Members
2009-2010	3	0	3	167	88	8	10	273	-235	38
2010-2011	1	-4	-3	135	64	10	19	228	-301	-73
2011-2012	0	-3	-3	159	0	12	20	191	-294	-103
2012-2013	2	-2	0	139	66	8	30	243	-216	27
2013-2014	0	-1	-1	119	7	6	8	140	-256	-116
Average	1	-2	-1	144	45	9	17	215	-260	-45









MBR0065 Page 1 of 1 9/2/2014 12:28:13PM